

Apple Mac OS

Exchange setup

POP3/IMAP manual setup

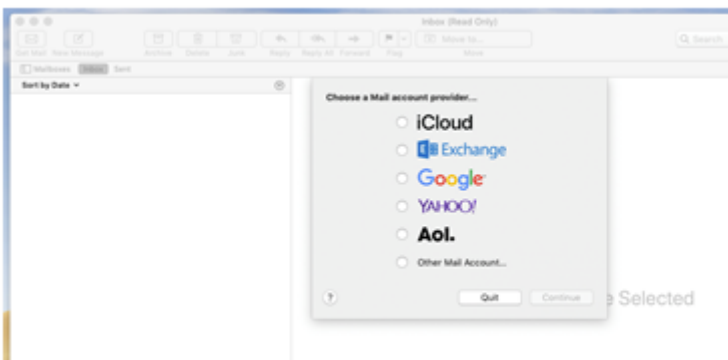


Figure 23 in Mac Mail accounts, select add other mail account

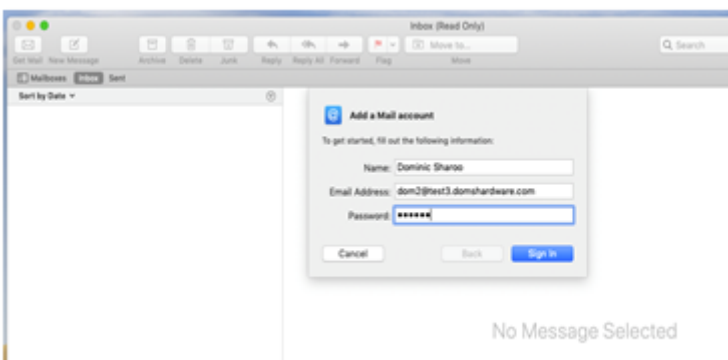


Figure 24 In the Mac Mail setup wizard, fill in your POP/IMAP account details

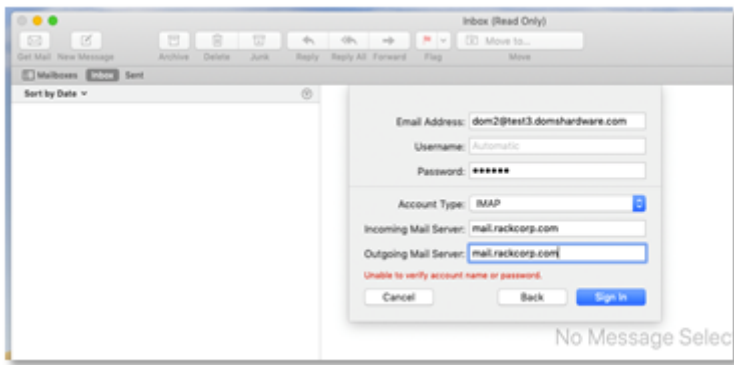


Figure 25 Mac Mail setup wizard will then request the server names. Fill in mail.rackcorp.com

If you are using our Mongolian servers, please use **mail.mn.rackcorp.com** as the mail server.

For Apple MacOS 14.5 sonoma and newer, the OUTGOING userid and password is set automatically by the system if you add your email via the SETTINGS->ACCOUNTS page and use Mac Mail

Revision #5

Created 8 August 2022 04:25:57 by RackCorp

Updated 28 February 2025 01:58:04 by RackCorp